

Produktinformation



Forschungsprodukte & Biochemikalien



Zellkultur & Verbrauchsmaterial



Diagnostik & molekulare Diagnostik



Laborgeräte & Service

Weitere Information auf den folgenden Seiten! See the following pages for more information!



Lieferung & Zahlungsart

siehe unsere Liefer- und Versandbedingungen

Zuschläge

- Mindermengenzuschlag
- Trockeneiszuschlag
- Gefahrgutzuschlag
- Expressversand

SZABO-SCANDIC HandelsgmbH

Quellenstraße 110, A-1100 Wien

T. +43(0)1 489 3961-0

F. +43(0)1 489 3961-7

mail@szabo-scandic.com

www.szabo-scandic.com

linkedin.com/company/szaboscandic in











Recombinant Bovine Galectin-1 (LGALS1)

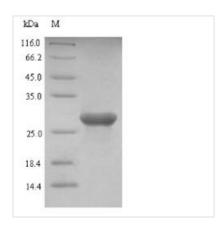
Product Code	CSB-EP012882BO
Relevance	Lectin that binds beta-galactoside and a wide array of complex carbohydrates (PubMed:1900835, PubMed:8108426, PubMed:7773775). Plays a role in regulating apoptosis, cell proliferation and cell differentiation. Inhibits CD45 protein phosphatase activity and therefore the dephosphorylation of Lyn kinase. Strong inducer of T-cell apoptosis.
Storage	The shelf life is related to many factors, storage state, buffer ingredients, storage temperature and the stability of the protein itself. Generally, the shelf life of liquid form is 6 months at -20°C/-80°C. The shelf life of lyophilized form is 12 months at -20°C/-80°C.
Uniprot No.	P11116
Alias	14 kDa lectin Beta-galactoside-binding lectin L-14-I Galaptin Lactose-binding lectin 1 Lectin galactoside-binding soluble 1 S-Lac lectin 1
Product Type	Recombinant Protein
Immunogen Species	Bos taurus (Bovine)
Purity	Greater than 90% as determined by SDS-PAGE.
Sequence	ACGLVASNLNLKPGECLRVRGEVAADAKSFLLNLGKDDNNLCLHFNPRFNAH GDVNTIVCNSKDAGAWGAEQRESAFPFQPGSVVEVCISFNQTDLTIKLPDGYE FKFPNRLNLEAINYLSAGGDFKIKCVAFE
Research Area	Cell Biology
Source	E.coli
Target Names	LGALS1
Expression Region	2-135aa
Notes	Repeated freezing and thawing is not recommended. Store working aliquots at 4°C for up to one week.
Tag Info	N-terminal 6xHis-SUMO-tagged
Mol. Weight	30.6kDa
Protein Length	Full Length of Mature Protein
lus a su a	

Image











(Tris-Glycine gel) Discontinuous SDS-PAGE (reduced) with 5% enrichment gel and 15% separation gel.



Based on the SEQUEST from database of E.coli host and target protein, the LC-MS/MS Analysis result of CSB-EP012882BO could indicate that this peptide derived from E.coli-expressed Bos taurus (Bovine) LGALS1.



Based on the SEQUEST from database of E.coli host and target protein, the LC-MS/MS Analysis result of CSB-EP012882BO could indicate that this peptide derived from E.coli-expressed Bos taurus (Bovine) LGALS1.

Reconstitution

We recommend that this vial be briefly centrifuged prior to opening to bring the contents to the bottom. Please reconstitute protein in deionized sterile water to a concentration of 0.1-1.0 mg/mL.We recommend to add 5-50% of glycerol (final concentration) and aliquot for long-term storage at -20°C/-80°C. Our default final concentration of glycerol is 50%. Customers could use it as reference.

Shelf Life

The shelf life is related to many factors, storage state, buffer ingredients, storage temperature and the stability of the protein itself. Generally, the shelf life of liquid form is 6 months at -20°C/-80°C. The shelf life of lyophilized form is 12 months at -20°C/-80°C.